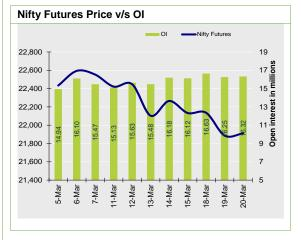


Nifty Snaps	Nifty Snapshot						
	Close	Prv Cl.	Ab chg	% chg			
Spot	21,839.10	21,817.45	21.65	0.10			
Futures	21,910.05	21,886.50	23.55	0.11			
Ol(ml shr)	16.32	16.25	0.06	0.40			
Vol (lots)	180307	192210	-11903	-6.19			
COC	70.95	69.05	1.90	2.8			
PCR-OI	0.79	0.74	0.06	7.7			



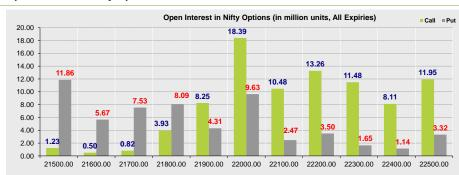
Institu	tional A	Activi	ty in pre	viou	s trading	se	ssion	
(in Rs cr.)	in Rs cr.)		Buy		Sell		Net	
Index Fu	tures	5518.81		6446.53			-927.72	
Index Op	tions	467	7781.39	46	73682.23		4099.16	
Stock Fu	tures	24	706.69	2	2826.12		1880.57	
Stock Op	otions	59711.27		5	59156.16		555.11	
FII Ca	sh	10,600.38		13	13,199.57		2,599.19	
DII Ca	ash 11,532.02		532.02	8,864.50		2	2,667.52	
Net FII A	ctivity (	in Rs	cr.)					
Date	ldx F	ut	Stk Fu	ıt	ldx Opt		Cash	
20-Mar	-927	.7	1880.6		4099.2		-2599	
19-Mar	-2142	2.9	1217.7		-14545.9		1421	
18-Mar	-178.6		-606.5		-17653.0		-2051	
15-Mar	-633.5		-1920.7		-3772.3		849	
14-Mar	-711	.4	2137.	6	-13203.8		-1356	
13-Mar	-138 <sup>-</sup>	1.6	4828.	0	-16693.9	)	-4595	

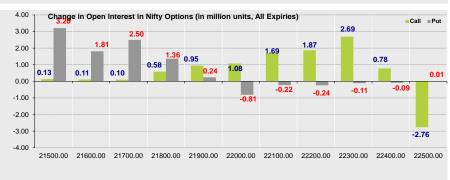
Technical Pivot (Intraday):							
	S2	S1	PIVOT	R1	R2		
NIFTY	21710	21810	21900	22000	22090		
BANKNIFTY	45625	46040	46415	46825	47200		

#### Summary

- Indian markets closed on a flattish note where buying was mainly seen in Automobiles, FMCG, Oil & Gas sectors. Nifty Mar Futures closed at 21910.05 (up 23.55 points) at a premium of 70.95 pts to spot.
- FIIs were net sellers in Cash to the tune of 2599.19 Cr and were net sellers in index futures to the tune of 927.72 Cr.
- India VIX decreased by 4.53% to close at 13.47 touching an intraday high of 14.28.

## Open Interest in Nifty Options:





- The above second chart shows previous trading day's change in Nifty options where Addition in OI were seen in 21800, 21700, 21600, 21500 strike Puts and at 21900, 22000, 22100, 22200 strike Calls indicating market is likely to remain positive in the near term.
- Highest OI build-up is seen at 22000 strike Calls and 21500 strike Puts, to the tune of 18.39mn and 11.86mn respectively.

# **Outlook on Nifty:**

Index is likely to open on a gap up note today and is likely to remain positive during the day.

Fresh Longs seen in:					Fresh Shorts seen in:				
Scrip	Price	Price chg	OI	OI Chg	Scrip	Price	Price chg	OI	OI Chg
MARUTI	11938.1	2.9	2.7	7.7	TATACHEM	1032.8	-7.9	13.0	19.0
NATIONALUM	138.4	0.9	83.5	7.6	TATASTEEL	146.1	-2.1	322.5	12.6
MARICO	492.8	0.5	15.2	5.9	HINDUNILVR	2249.8	-1.1	16.3	5.9
Short Covering seen in:					Long Unwinding seen in	<b>1</b> :			
Scrip	Price	Price chg	OI	Ol Chg	Scrip	Price	Price chg	OI	OI Chg
INDUSTOWER	250.9	5.0	106.2	-9.7	FINNIFTY	20591.8	-0.1	0.1	-14.4
BAJFINANCE	6651.0	0.6	8.1	-4.7	MIDCPNIFTY	10151.4	-0.1	1.8	-4.1
HINDPETRO	454.1	1.8	40.9	-4.1	PIDILITIND	2873.2	-0.8	2.0	-3.1



NIFTY50 Options OI (CE OI = Resistance) (PE OI = Support)						
Symbol	Highest CE OI	Highest PE OI	СМР			
ADANIPORTS	1300	1200	1249			
ADANIENT	3300	3000	3056			
ASIANPAINT	3000	2800	2819			
AXISBANK	1100	1000	1038			
BAJAJ-AUTO	9000	8500	8605			
BAJAJFINSV	1600	1560	1588			
BAJFINANCE	7000	6000	6651			
BHARTIARTL	1220	1200	1236			
BPCL	650	560	568			
BRITANNIA	5000	4800	4814			
CIPLA	1500	1500	1422			
COALINDIA	480	400	421			
DIVISLAB	3600	3500	3437			
DRREDDY	6400	5900	6118			
EICHERMOT	4000	3900	3887			
GRASIM	2300	2100	2162			
HCLTECH	1700	1600	1592			
HDFCBANK	1500	1400	1436			
HDFCLIFE	630	610	629			
HEROMOTOCO	4700	4500	4486			
HINDALCO	600	500	528			
HINDUNILVR	2400	2300	2250			
ICICIBANK	1100	1050	1087			
ITC	430	400	417			
INDUSINDBK	1500	1600	1445			

NIFTY50 Options OI (CE OI = Resistance) ( PE OI = Support)							
Symbol	Highest CE OI	Highest PE OI	СМР				
INFY	1700	1500	1560				
IOC	180	150	158				
JSWSTEEL	840	800	797				
KOTAKBANK	1800	1700	1767				
LT	3700	3500	3521				
LTIM	5500	5000	5112				
M&M	2000	1800	1851				
MARUTI	12000	11500	11938				
NESTLEIND	2700	2500	2551				
NTPC	350	310	315				
ONGC	280	250	264				
POWERGRID	300	260	265				
RELIANCE	3000	2800	2891				
SBILIFE	1600	1500	1463				
SBIN	800	700	738				
SUNPHARMA	1600	1500	1552				
TATACONSUM	1200	1200	1127				
TATAMOTORS	1100	1000	941				
TATASTEEL	160	140	146				
TCS	4200	4000	3976				
TECHM	1300	1200	1266				
TITAN	3800	3500	3592				
ULTRACEMCO	10000	9500	9518				
UPL	500	450	456				
WIPRO	520	500	495				





Thursday, March 21, 2024

OI against MWPI	L			
Symbol	MWPL	Open Interest	Limit for next day	% OI
TATACHEM	31601465	30527200	Ban	97%
BALRAMCHIN	23040698	21798400	Ban	95%
PVRINOX	14162574	12914517	539928	91%
INDUSTOWER	166895623	151748800	Ban	91%
INDIACEM	44362911	39921400	2223365	90%
BIOCON	93713228	83787500	Ban	89%
BANDHANBNK	193358339	169815000	13875422	88%
NATIONALUM	178967755	155677500	14341867	87%
NMDC	229794455	199017000	19287732	87%
PNB	591377974	507632000	54177075	86%
ABFRL	83625756	70587400	8857068	84%
IDEA	4832931211	4040400000	550884650	84%
PEL	23952122	19999500	Ban	83%
MANAPPURAM	109696743	91500000	12711905	83%
ZEEL	184440627	153639000	Ban	83%
CANBK	134484114	111342600	16417308	83%
GNFC	17249403	14263600	2123332	83%
RBLBANK	120524452	99622500	Ban	83%
HINDCOPPER	65482129	53593600	Ban	82%
SAIL	289139949	229944000	44738951	80%
ASHOKLEY	282359403	223100000	45141432	79%
BHEL	256482590	202539750	41118710	79%
ABCAPITAL	161301726	125852400	27384239	78%
IDFCFIRSTB	884075623	686235000	153636841	78%
IEX	177845485	135930000	33023210	76%
GMRINFRA	494055219	373106250	96246208	76%
GRANULES	28132038	21106000	5619436	75%
MGL	13335005	9742400	2925854	73%
UPL	101555650	73096400	23381467	72%
TATAPOWER	339616396	243330750	79304826	72%
LICHSGFIN	60244101	41796000	15435895	69%
VEDL	269299238	183050100	72784176	68%
HINDPETRO	127940594	85922100	35621464	67%

OI against MWP	L			
Symbol	MWPL	Open Interest	Limit for next day	% OI
PFC	290447407	190909625	85015411	66%
OFSS	4716857	3067200	1413814	65%
SBICARD	59413161	38579200	17863302	65%
IRCTC	60165566	37663500	19493787	63%
METROPOLIS	5147389	3184800	1705219	62%
MCX	10180563	6292800	3378734	62%
DLF	128335464	77710050	44208640	61%
MOTHERSON	477299765	283027300	170407476	59%
SUNTV	19704232	11638500	7080520	59%
ADANIENT	62450033	36712200	22615331	59%
HAL	37934515	21906900	14130889	58%
L&TFH	169669606	96776318	64409807	57%
CHAMBLFERT	31488204	17945500	11968293	57%
AARTIIND	40929582	23217000	15666102	57%
TATAMOTORS	356392421	202035075	136537724	57%
TATACOMM	23447901	13257500	9018005	57%
ACC	16266067	9186000	6266763	56%
GLENMARK	30110093	16959200	11645388	56%
BANKBARODA	372635498	209532375	144471348	56%
MUTHOOTFIN	21399020	11953700	8375369	56%
ADANIPORTS	147352572	82197600	57787343	56%
AMBUJACEM	146089317	79938000	58846851	55%
AUROPHARMA	56444627	30719700	22902695	54%
CUB	148127915	77985000	62736519	53%
CONCOR	55081874	28967000	23360780	53%
JINDALSTEL	75634801	39641250	32211810	52%
BSOFT	32550512	16561000	14361986	51%
IGL	77000080	38325375	34824701	50%



## **Derivative Recommendations:**

Stock Name	Call (Buy/Sell)	Entry price	Targets	Stop Loss	Duration	Status
NESTLEIND 2650CE	Buy	47	80	30	1-2 Days	Open
ICICIBANK FUT	Sell	1072.7	1020	1092	1-2 Days	Open
CANFINHOME FUT	Sell	713	689	725	1-2 Days	Open
ADANIPORT FUT	Sell	1242	1200	1260	1-2 Days	Open
BHARATFORG 1100PE	Buy	19.5	32	12	1-2 Days	Open
BANDHANBANK FUT	Sell	179.5	172	183	1-2 Days	Open
M&M FUT	sell	1845.4	1775	1875	1-2 Days	Open
COALINDIA FUT	Sell	415.7	388	426	1-2 Days	Open
AMBUJACEM FUT	Sell	577.4	540	590	1-2 Days	Open





Thursday, March 21, 2024

#### FROM THE EQUITY DERIVATIVE DESK:

NIRAV HARISH CHHEDA

AVP - DERIVATIVES AND TECHNICAL RESEARCH

E-Mail: nirav.chheda@nirmalbang.com

Tel no: 6273-8199/8000

AMIT BHUPTANI

SNR.DERIVATIVES AND TECHNICAL RESEARCH ANALYST

E-Mail: amit.bhuptani@nirmalbang.com

Tel no: 6273-8242/8000

#### **DISCLOSURES**

Research Reports that are published by Nirmal Bang Securities Private Limited (hereinafter referred to as "NBSPL") are for private circulation only. NBSPL is a registered Research Analyst under SEBI (Research Analyst) Regulations, 2014 having Registration no. INH000001766. NBSPL is also a registered Stock Broker with National Stock Exchange of India Limited, BSE Limited, Metropolitan Stock Exchange of India Limited, Multi Commodity Exchange of India Limited, National Commodity and Derivative Exchange Limited and Indian Commodity Exchange Limited in cash and Equity and Commodities derivatives segments.

NBSPL has other business divisions with independent research teams separated by Chinese walls, and therefore may, at times, have different or contrary views on stocks and markets.

NBSPL or its associates have not been debarred / suspended by SEBI or any other regulatory authority for accessing / dealing in securities Market. NBSPL, its associates or analyst or his relatives do not hold any financial interest (Except Investment) in the subject company. NBSPL or its associates or Analyst do not have any conflict or material conflict of interest at the time of publication of the research report with the subject company. NBSPL or its associates or Analyst or his relatives may or may not hold beneficial ownership of 1% or more in the subject company at the end of the month immediately preceding the date of publication of this research report.

NBSPL or its associates / analyst has not received any compensation / managed or co-managed public offering of securities of the company covered by Analyst during the past twelve months. NBSPL or its associates have not received any compensation or other benefits from the company covered by Analyst or third party in connection with the research report. Analyst has not served as an officer, director or employee of Subject Company. NBSPL / analyst has not been engaged in market making activity of the subject company.

Analyst Certification: The research analysts and authors of these reports, hereby certify that the views expressed in this research report accurately reflects my/our personal views about the subject securities, issuers, products, sectors or industries. It is also certified that no part of the compensation of the analyst(s) was, is, or will be directly or indirectly related to the inclusion of specific recommendations or views in this research. The analyst(s) principally responsible for the preparation of this research report and has taken reasonable care to achieve and maintain independence and objectivity in making any recommendations.

## **DISCLAIMER**

This report is for the personal information of the authorized recipient and does not construe to be any investment, legal or taxation advice to you. NBSPL is not soliciting any action based upon it. Nothing in this research shall be construed as a solicitation to buy or sell any security or product, or to engage in or refrain from engaging in any such transaction. In preparing this research, we did not take into account the investment objectives, financial situation and particular needs of the reader.

This research has been prepared for the general use of the clients of NBSPL and must not be copied, either in whole or in part, or distributed or redistributed to any other person in any form. If you are not the intended recipient you must not use or disclose the information in this research in any way. Though disseminated to all the customers simultaneously, not all customers may receive this report at the same time. NBSPL will not treat recipients as customers by virtue of their receiving this report. This report is not directed or intended for distribution to or use by any person or entity resident in a state, country or any jurisdiction, where such distribution, publication, availability or use would be contrary to law, regulation or which would subject NBSPL & its group companies to registration or licensing requirements within such jurisdictions.

The report is based on the information obtained from sources believed to be reliable, but we do not make any representation or warranty that it is accurate, complete or up-to-date and it should not be relied upon as such. We accept no obligation to correct or update the information or opinions in it. NBSPL or any of its affiliates or employees shall not be in any way responsible for any loss or damage that may arise to any person from any inadvertent error in the information contained in this report. NBSPL or any of its affiliates or employees do not provide, at any time, any express or implied warranty of any kind, regarding any matter pertaining to this report, including without limitation the implied warranties of merchantability, fitness for a particular purpose, and non-infringement. The recipients of this report should rely on their own investigations.

This information is subject to change without any prior notice. NBSPL reserves its absolute discretion and right to make or refrain from making modifications and alterations to this statement from time to time. Nevertheless, NBSPL is committed to providing independent and transparent recommendations to its clients, and would be happy to provide information in response to specific client queries.

Before making an investment decision on the basis of this research, the reader needs to consider, with or without the assistance of an adviser, whether the advice is appropriate in light of their particular investment needs, objectives and financial circumstances. There are risks involved in securities trading. The price of securities can and does fluctuate, and an individual security may even become valueless. International investors are reminded of the additional risks inherent in international investments, such as currency fluctuations and international stock market or economic conditions, which may adversely affect the value of the investment. Opinions expressed are subject to change without any notice. Neither the company nor the director or the employees of NBSPL accept any liability whatsoever for any direct, indirect, consequential or other loss arising from any use of this research and/or further communication in relation to this research. Here it may be noted that neither NBSPL, nor its directors, employees, agents or representatives shall be liable for any damages whether direct or indirect, incidental, special or consequential including lost revenue or lost profit that may arise from or in connection with the use of the information contained in this report.

Copyright of this document vests exclusively with NBSPL. Our reports are also available on our website www.nirmalbang.com